
# RECORDER FOR THOSE WITH FINGER DISABILITIES

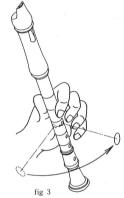
# Instruction Manual

This recorder so designed that players who are handicapped because of finger disabilities can play as well, or almost as well, as people with normal dexterity, if more than five fingers out of the ten fingers of both hands are able to be moved. It is designed with small turnable body sections with holes that can be adjusted to suit each finger for flexible playing. When the exact position of each body section has been decided, glue is applied to fix them in place.

# How to prepare the recorder



- 2. Refer to the Table on the right hand side which shows how the bodies are adjusted to each finger for the use of six, seven or eight fingers. Body ① has two tone holes, a bigger hole and a smaller one, which are plugged by rubber plugs. If the instrument is played with six fingers, both plugs are kept in. If with seven fingers, the plug of the bigger hole should be pulled out and with eight fingers, the plugs of both holes should be pulled out. (fig 2)
- Rotate each body till the fingers fit the tone holes comfortably. The locations are decided starting with the upper body and rotating each one, down till the bottom one. (fig 3)
- When the positions of the bodies have been decided, the joints of the adjoining bodies are marked. (fig 4)
- 5. The joint sleeves of the bodies are glued so that the marks match up. (fig 5) Generally, bodies (6) and (7) are not glued, but it might be considered better to do so for the finger's comfort.



how to decide the position of tone holes

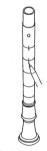


fig 4 how to mark

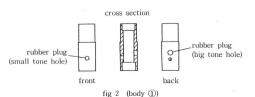


fig 1



# TABLE

#### Bodies for six fingers

| A                                                    | B                                                            | C                                            | D                                                                                                                                            |
|------------------------------------------------------|--------------------------------------------------------------|----------------------------------------------|----------------------------------------------------------------------------------------------------------------------------------------------|
| finger - body                                        | finger - body                                                | finger - body                                | finger - body                                                                                                                                |
| $\begin{array}{cccccccccccccccccccccccccccccccccccc$ | R · th - '2' R · fo - 3' R · mi - 4' R · ri - 5' R · li - 6' | L·th - ②<br>L·fo - ③<br>L·mi - ④<br>L·li - ⑤ | $\begin{array}{ccccccc} R \cdot th & - & & & & \\ R \cdot mi & - & & & & \\ R \cdot ri & - & & & & \\ R \cdot li & - & & & & \\ \end{array}$ |
| R·                                                   | L·                                                           | R · th - 6                                   | L·ri - 6                                                                                                                                     |
| a finger - ⑦                                         | a finger - ⑦                                                 | R · fo - 7                                   | L·li - 7                                                                                                                                     |

| E             | F             |  |
|---------------|---------------|--|
| finger - body | finger - body |  |
| L·th - ②      | R · th - ②    |  |
| L·fo - ③      | R · mi - ③    |  |
| L·mi - ④      | R · li - ④    |  |
| R · th - ⑤    | L·th - ⑤      |  |
| R · fo - ⑥    | L·fo - ⑥      |  |
| R · mi - ⑦    | L·ri - ⑦      |  |

Right - R

Finger

thumb - th
forefinger - fo
middle finger - ri
little finger - li

Hand

Left - L

# Bodies for seven fingers

| G                                                                                                                                                                                                                   | Н                                                      | I                                                       | J                                                                  |
|---------------------------------------------------------------------------------------------------------------------------------------------------------------------------------------------------------------------|--------------------------------------------------------|---------------------------------------------------------|--------------------------------------------------------------------|
| finger - body                                                                                                                                                                                                       | finger - body                                          | finger - body                                           | finger - body                                                      |
| $\begin{array}{ccccc} L \cdot th & - & \textcircled{1} \\ L \cdot fo & - & \textcircled{2} \\ L \cdot mi & - & \textcircled{3} \\ L \cdot ri & - & \textcircled{4} \\ L \cdot li & - & \textcircled{5} \end{array}$ | R · th - ① R · fo - ② R · mi - ③ R · ri - ④ R · li - ⑤ | L · th - ① L · fo - ② L · mi - ③ L · ri - ④  R · th - ⑤ | R · th - 1<br>R · fo - 2<br>R · mi - 3<br>R · li - 4<br>L · mi - 5 |
| R · th - 6<br>R · ri - 7                                                                                                                                                                                            | L · th - 6<br>L · mi - 7                               | R · ri - 6<br>R · li - 7                                | L · ri - 6<br>L · li - 7                                           |

<sup>\*</sup>The bigger tone hole of body ① is used for seven fingers

# Bodies for eight fingers

| К             | L             |  |
|---------------|---------------|--|
| finger - body | finger - body |  |
| L·th - ①      | R·th - ①      |  |
| L·fo - ①      | R · fo - ①    |  |
| L·mi- ②       | R · mi - ②    |  |
| L·ri - ③      | R · ri - ③    |  |
| L·li - ④      | R·li - ④      |  |
| R · th - ⑤    | L · th - ⑤    |  |
| R·ri - ⑥      | L · mi - 6    |  |
| R·li - ⑦      | L·li - 🗑      |  |

<sup>\*</sup> body ① ····· the bigger tone hole closed by pressing thumb and the smaller one closed by pressing forefinger on the hole for eight fingers

<sup>\*</sup>Neither tone hole of body 1 is used for six fingers.

